

TABLE OF CONTENTS:

| Digital Lighting Control | 03 |
|---------------------------------|----|
| Flood Lights | 05 |
| Specialty Flood Lights | 09 |
| Positionable Lights | 10 |
| Interior Down Lights | 11 |
| Dome Lights | 16 |
| Utility Lights | 17 |
| Courtesy & Accent Lights | 21 |
| Underwater Lights | 23 |
| Surface Mount Underwater Lights | 27 |
| Wet Space Lights | 29 |
| Navigation Lights | 30 |
| Dock & Deck Lighting Systems | 33 |
| Customer Support/Warranty | 38 |

CONTACT INFORMATION:

Sales:

Tel. 561.272.9840 Fax. 561.272.9839

Email. sales@lumiteclighting.com

Address:

Lumitec 1055 SW 15th Avenue, Suite 7 Delray Beach, Florida 33444











lumiteclighting.com



Lumitec's Poco Digital Lighting Control is a powerful, cost-effective on-board lighting control solution. It provides fingertip touch control of Lumitec PLI-enabled lights through a compatible MFD or connected smart device via a simple, easy-to-install control module.

Expandable through the incorporation of Pico Modules, the Poco system offers the same level of sophisticated lighting control previously found only on high-end yachts.



Poco™ Digital Control Module

Poco Digital Lighting Control delivers powerful, low-cost, on-board lighting control through a compatible MFD or connected smart device in a simple, easy to install control module.

Suitable for new builds or refits, the Poco 3 Digital Control Module is compact and completely sealed. Because it replaces physical circuits, wires, and switches, builders will often find that they can save money while offering their customers the sophisticated control previously found only on high-end yachts. When installed with Lumitec's PLI-enabled lights, even more functionality is unleashed – precise color selection and intensity, custom lighting scene creation and multiple 'virtual circuits' on a single channel, allowing aftermarket installers to add lights and improve on-board lighting designs without adding any additional wire runs.

Poco Digital Lighting Control Module

| SKU | Description | Channels | Voltage | Amps |
|----------------|----------------------------------------------------------|-----------------|-------------------|----------------|
| 101699 | Poco 3 Digital Lighting Control Modul | e 4 | 10-30vDC | 10A/ch |
| The Poce 2 Dia | ital Control Modulo can be controlled through a compatib | lo MED or conno | otad emart daviaa | (not included) |







Applies to Poco and all Pico Modules



Pico™ Expansion Modules

Pico Expansion Modules are designed to expand the capabilities of the already powerful Poco Digital Lighting Control system. There are currently four modules available.

Pico C4 - provides TTP functionality or Poco control of third-party RGB or RGBW lighting accessories such as lighted speakers and LED boat lettering. Max load of 2.5A.



Pico C4-MAX - Similar function to the standard C4 but with higher output and incorporates a low current signal wire control to reduce the load on the Poco channels. 10A max load.

Pico S8 - provides the ability to assign Poco virtual switch commands to mechanical switches (8 max). Physical switch will activate the virtual switch command through the Poco module.

Pico OHM - provides efficient Poco-only control of third-party RGB lighting accessories (no TTP). Connects in-line at RGB accessory, 250mA max load. Sold in packs of four (4) modules.

| | SKU | Description | Voltage | Max Amps |
|-----|--------|--------------------------|----------|----------|
| | 101609 | Pico C4 Module | 10-30vDC | 2.5A |
| NEW | 101873 | Pico C4-MAX Module | 10-30vDC | 10A |
| | 101684 | Pico S8 Module | 10-30vDC | 100mA |
| | 101829 | Pico OHM Module (4 pack) | 10-16vDC | 400mA |
| | | | | |

CapriLT 4.94" W X 1.75" H X 1.57" D Mounting Hole Size: 3.96" W X 1.36" H



Capri2 4.94" W X 1.75" H X 1.57"D Mounting Hole Size: 3.96" W X 1.36" H





CapreraLT 4.49" W X 1.98" H X 2.58" D





Caprera2 4.49" W X 1.98" H X 2.58" D



CapriLT/CapreraLT

With more than 1,000 integrating sphere tested lumens[†], the versatile and lightweight CapriLT and CapreraLT are the undisputed value-leaders in the spreader lights category. The LT delivers exceptional reliability, class-leading performance, and has been rigorously tested for shock, vibration, water ingress, and overall durability - in short, exceptional value in extreme environment LED flood lighting. Compatible with most PWM** LED dimmers. IP67 compliant.







Color Match







Capri2/Caprera2

Lumitec's Capri2/Caprera2 flood lights add more features to the Capri/Caprera line. Two-color technology provides amazing white output with elegant blue or night-vision preserving red and dimming in all colors. Our exclusive wide beam optical technology puts the light where you need it most, providing up to twice the usable light of competitors. Fully sealed & IP67 compliant. TTP and PLI enabled - Poco System Compatible.







Color Match











Conformity

| SKU | FINISH | COLOR OUTPUT | CRI* | CCT* | VOLTAGE | 12VDC | 24VDC | LUMENS [†] |
|-----------|--------|-------------------|------|------|----------|-------|-------|---------------------|
| CapriLT | | | | 7 | | | | |
| 101288 | White | White Non-Dimming | 70+ | 5000 | 10-30vDC | 1.3A | 600mA | 1000 |
| 101289 | Black | White Non-Dimming | 70+ | 5000 | 10-30vDC | 1.3A | 600mA | 1000 |
| CapreraLT | | | | | | | | |
| 101292 | White | White Non-Dimming | 70+ | 5000 | 10-30vDC | 1.3A | 600mA | 1000 |
| 101293 | Black | White Non-Dimming | 70+ | 5000 | 10-30vDC | 1.3A | 600mA | 1000 |

^{**} Pulse Width Modulation (PWM)

| SKU | FINISH | COLOR OUTPUT | ODIA | | | | | |
|----------|--------|-----------------------------|------|------|----------|-------|-------|---------------------|
| | | | CRI* | CCT* | VOLTAGE | 12VDC | 24VDC | LUMENS [†] |
| Capri2 | | | | | | | | |
| 101099 | White | White Dimming, Blue Dimming | 70+ | 5000 | 10-30vDC | 1.3A | 600mA | 1000 |
| 101100 | White | White Dimming, Red Dimming | 70+ | 5000 | 10-30vDC | 1.3A | 600mA | 1000 |
| 101186 | Black | White Dimming, Blue Dimming | 70+ | 5000 | 10-30vDC | 1.3A | 600mA | 1000 |
| 101187 | Black | White Dimming, Red Dimming | 70+ | 5000 | 10-30vDC | 1.3A | 600mA | 1000 |
| Caprera2 | | | | | | | | |
| 101102 | White | White Dimming, Blue Dimming | 70+ | 5000 | 10-30vDC | 1.3A | 600mA | 1000 |
| 101103 | White | White Dimming, Red Dimming | 70+ | 5000 | 10-30vDC | 1.3A | 600mA | 1000 |
| 101217 | Black | White Dimming, Blue Dimming | 70+ | 5000 | 10-30vDC | 1.3A | 600mA | 1000 |
| 101218 | Black | White Dimming, Red Dimming | 70+ | 5000 | 10-30vDC | 1.3A | 600mA | 1000 |

^{*} Lumens, CRI & CCT applies only to white light.

W=Width, H=Height, D=Depth, Dia=Diameter

[†] Integrating sphere measured lumens within 1 minute of initial startup



Capri3/Caprera3

The Capri3/Caprera3 builds on the huge success of the Capri/Caprera line of spreader lights. Now with 1,200 lumens, a smaller, more thermally efficient powder-coated die-cast aluminum housing with improved optical beam pattern and no exposed fasteners on flush mount lights. But the innovation doesn't stop there; Capri3 has our innovative easy fit butterfly clip mounting system to greatly simplify the installation process. Capri3/Caprera3 is IP67 compliant and PLI enabled (Poco compatible) on many models.

| HOUSIN | IG | COLOR OUTPUT | CRI* | CCT* | VOLTAGE | 12VDC | 24VDC | LUMENS |
|---------|--------|-----------------------------|------|------|----------|-------|-------|--------|
| Capri3 | | | | | | | | |
| White | Black | | | | | | | |
| 101720 | 101725 | RGBW Spectrum | 70+ | 5000 | 10-30vDC | 1A | 0.5A | 1200 |
| 101721 | 101726 | White Dimming, Blue Dimming | 70+ | 5000 | 10-30vDC | 1A | 0.5A | 1200 |
| 101722 | 101727 | White Dimming, Red Dimming | 70+ | 5000 | 10-30vDC | 1A | 0.5A | 1200 |
| 101723 | 101728 | White Non-Dimming | 70+ | 5000 | 10-30vDC | 1A | 0.5A | 1200 |
| 101724 | 101729 | White Dimming | 70+ | 5000 | 10-30vDC | 1A | 0.5A | 1200 |
| Caprera | 3 | | | | | | | |
| White | Black | | | | | | | |
| 101710 | 101715 | RGBW Spectrum | 70+ | 5000 | 10-30vDC | 1A | 0.5A | 1200 |
| 101711 | 101716 | White Dimming, Blue Dimming | 70+ | 5000 | 10-30vDC | 1A | 0.5A | 1200 |
| 101712 | 101717 | White Dimming, Red Dimming | 70+ | 5000 | 10-30vDC | 1A | 0.5A | 1200 |
| 101713 | 101718 | White Non-Dimming | 70+ | 5000 | 10-30vDC | 1A | 0.5A | 1200 |
| 101714 | 101719 | White Dimming | 70+ | 5000 | 10-30vDC | 1A | 0.5A | 1200 |





Spectrum Halo™

Corsica Inset Flood Light

Sleek, clean, and powerful, the Corsica Inset Flood Light is a new addition to the mold-in Contour series. Corsica's design allows it to be sculpted into hardtops, wheelhouses, or arches for a cohesive and integrated look. Corsica delivers more than 1,200 darkness-piercing lumens and is our first light to feature the all-new Spectrum Halo™ accent light. Spectrum Halo™ casts an even, dimmable, colored glow while enhancing a vessel's nighttime aesthetics. TTP and PLI enabled, Corsica can be controlled with any normal on/off switch and is also compatible with our Poco Digital Lighting Control system.









Timed Toggle











Color Chang

| SKU | FINISH | I COLOR OUTPUT | CRI* | CCT* | VOLTAGE | 12VD0 | 24VDC | LUMENS |
|--------|--------|---------------------------|------|------|----------|-------|-------|--------|
| 101611 | White | White with Spectrum Halo™ | 70+ | 5000 | 10-30vDC | 1A | 500mA | 1200 |

^{*} Lumens, CRI & CCT applies only to white light.

W=Width, H=Height, D=Depth, Dia=Diameter

[†] Integrating sphere measured lumens within 1 minute of initial startup



Maxillume h60

From the world's top custom yacht builders to the US Coast Guard, customers with high expectations rely on the Maxillume h60 flood light. Packing more than 6,000 TRUE lumens[†] (dimmable), the h60 is available with two mounting options and our tried and tested internal dimmer control. Each light is completely water sealed (IP67 compliant) and rigorously tested for shock and vibration. The h60 is PLI enabled (Poco compatible) and has a 3-wire configuration (additional orange signal wire).



European



















| SKU | FINISH | COLOR OUTPUT | CRI* | CCT* | VOLTAGE | 12VDC | 24VDC | LUMENS [†] |
|----------|--------|---------------|------|------|----------|-------|-------|---------------------|
| Trunnion | Mount | | | | | | | |
| 101334 | White | White Dimming | 70+ | 5000 | 10-30vDC | 5A | 2.5A | 6000 |
| 101335 | Black | White Dimming | 70+ | 5000 | 10-30vDC | 5A | 2.5A | 6000 |
| Flush Mo | ount | | | | | | | |
| 101336 | White | White Dimming | 70+ | 5000 | 10-30vDC | 5A | 2.5A | 6000 |

Flush Mount 9.6" W X 6.6" H X 3.1" D Mounting Hole Size: 8.2" W X 5.7" H









Maxillume h120

Available with

black housing

The Maxillume h120 has set the standard in DC-powered deck/work lights. Delivering more than 12,000 TRUE lumens[†] (dimmable) and housed in a heavy-duty powder-coated die-cast aluminum housing. The polished 316 Stainless Steel bracket on the trunnion mount version offers maximum flexibility for positioning and will ensure the light stays put through rigorous vibration and shock. The h120 is PLI enabled (Poco compatible) and has a 3-wire configuration (additional orange signal wire).







Timed Toggle Color Match







IP Rated





| SKU | FINISH | COLOR OUTPUT | CRI* | CCT* | VOLTAGE | 12VDC | 24VDC | LUMENS† |
|----------|--------|---------------|------|------|----------|-------|-------|---------|
| Trunnion | Mount | | | | | | | |
| 101346 | White | White Dimming | 70+ | 5000 | 10-30vDC | 10A | 5A | 12,000 |
| 101347 | Black | White Dimming | 70+ | 5000 | 10-30vDC | 10A | 5A | 12,000 |
| Flush Mo | unt | | | | | | | |
| 101348 | White | White Dimming | 70+ | 5000 | 10-30vDC | 10A | 5A | 12,000 |

^{*} Lumens, CRI & CCT applies only to white light. W=Width, H=Height, D=Depth, Dia=Diameter

[†] Integrating sphere measured lumens within 1 minute of initial startup



13.7" W X 5.1" H X 2.36" D

Maxillume tr150

Rugged, reliable, with 20,000 TRUE lumens[†] - the Maxillume tr150 will change the way you work at night. Rock solid reliability and a durable powder-coated die-cast aluminum construction guarantees light when you need it. Your crew will be safer, faster, more effective, and more productive. Completely sealed to IP67 standards and tested to military specifications for shock and vibration. The Maxillume tr150 is the new standard for 200W LED spot/flood lighting.















Conformity



| SKU | MOUNT | BEAM | VOLTAGE | CRI* | CCT* | 12VDC | 24VDC | LUMENS |
|--------|----------|-------|----------|------|------|-------|-------|--------|
| 101413 | Trunnion | Flood | 10-36vDC | 70+ | 5000 | 17.5A | 8.75A | 20,000 |
| 101414 | Recessed | Flood | 10-36vDC | 70+ | 5000 | 17.5A | 8.75A | 20,000 |
| 101415 | Surface | Flood | 10-36vDC | 70+ | 5000 | 17.5A | 8.75A | 20,000 |
| 101416 | Trunnion | Spot | 10-36vDC | 70+ | 5000 | 17.5A | 8.75A | 20,000 |



Razor [™] Light Bar

Sleek, streamline, and powerful, Razor is specifically designed for marine applications. PLI enabled (Poco compatible) with a 3-wire configuration the Razor Light Bar is designed to be easily integrated into most existing hardtop, arch, and pilothouse designs, or it can surfacemount directly to unmodified hardtop surfaces for an equally clean look. But don't let the small footprint fool you, Razor packs a punch with over 10,000 night-piercing lumens of dimmable light. Available in two beam patterns, spot, or flood with a choice of a white or black finish.



















SKU **FINISH BEAM VOLTAGE** CRI* CCT* 12VDC 24VDC LUMENS[†] 70+ 101586 White (Dimming) Flood 10-30vDC 5000 9A 4.2A 10,000 101587 White (Dimming) Spot 10-30vDC 70+ 5000 9A 4.2A 10,000 101588 Black (Dimming) 70+ Flood 10-30vDC 5000 9A 4.2A 10,000 70+ 5000 9A 4.2A 101589 Black (Dimming) 10-30vDC 10,000

Also available with an inverted center logo for inverted applications.

^{*} Lumens, CRI & CCT applies only to white light. W=Width, H=Height, D=Depth, Dia=Diameter

[†] Integrating sphere measured lumens within 1 minute of initial startup





Zephyr Spreader/Deck Light

The Zephyr spreader light is equally well suited to lighting the fore-deck of an elegant sloop or the cockpit of a sport yacht. Mounted on spreaders, spars, radar arches or towers, and fly-bridges at a mounting height of 16 feet, this spreader light brightly illuminates an area nearly 24 feet in diameter with more than 1,000 lumens[†]. Positionable, sleek and versatile with unsurpassed reliability - meaning no more costly and complex bulb replacements.















Perimeter Light

The Perimeter Light is versatile, attractive, and powerful. With more than 1,000 true lumens[†] and an optical system designed to spread light very widely and evenly, it is uniquely suited to various specialty applications. Use it overhead in cramped service spaces for offset illumination of critical mechanical components. Or mount it on vertical exteriors of pilot houses, cabins, or even terrestrial vehicles or trailers for bright, even perimeter illumination. Aluminum housing and impact-resistant plastic window means years of trouble-free service even in the most extreme environments.













European





| SKU | FINISH | COLOR OUTPUT | CRI* | CCT* | VOLTAGE | 12VDC | 24VDC | LUMENS |
|--------|---------------|--------------|------|------|----------|-------|-------|--------|
| 101325 | Brushed/White | White | 70+ | 5000 | 10-30vDC | 1.3A | 600mA | 1000 |
| 101326 | Brushed/Black | White | 70+ | 5000 | 10-30vDC | 1.3A | 600mA | 1000 |

^{*} Lumens, CRI & CCT applies only to white light. W=Width, H=Height, D=Depth, Dia=Diameter

| SKU | FINISH | COLOR OUTPUT | CRI* | CCT* | VOLTAGE | 12VDC | 24VDC | LUMENS |
|--------|--------|-------------------------------|------|------|----------|-------|-------|--------|
| 101475 | White | White Non-Dimming (Non TTP) | 70+ | 5000 | 10-30vDC | 1.3A | 600mA | 1000 |
| 101476 | White | White Dimming, Blue Dimming | 70+ | 5000 | 10-30vDC | 1.3A | 600mA | 1000 |
| 101477 | White | White Dimming, Red Dimming | 70+ | 5000 | 10-30vDC | 1.3A | 600mA | 1000 |
| 101478 | White | White Dimming, Amber Flashing | 70+ | 5000 | 10-30vDC | 1.3A | 600mA | 1000 |

Also available with Stainless Steel housing, contact sales support for SKU numbers.

[†] Integrating sphere measured lumens within 1 minute of initial startup





The General Area Illumination (GAI) light is a versatile light in an elegant package. Fully positionable and available in various finishes and outputs, the GAI is perfect as a reading light in a cabin, a task light in the salon, or chart light in a navigation station. Fully sealed and IP67 compliant the GAI makes for a great exterior deck light.















GAI2 Heavy Duty Base (with switch)

The versatile General Area Illumination (GAI) light is also available with a solid aluminum heavy duty base (switched or unswitched) for applications requiring a more durable mounting option. GAI is fully sealed and IP67 compliant (unswitched only) making it perfect for exterior use.

Brushed

2.4" Dia X 3" D

Mounting Hole Size: 0.375" Dia.





White











| SKU | FINISH | COLOR OUTPUT | CRI* | CCT* | VOLTAGE | 12VDC | 24VDC | LUMENS† |
|--------|---------|-----------------------------------------------|---------------|------------|----------|-------|-------|---------|
| 111809 | Brushed | Warm White Dimming (Hi CRI) | 90+ | 3000 | 10-30vDC | 480mA | 260mA | 250 |
| 111808 | Brushed | White Dimming, Red Non-Dimming, Blue Non-I | 80+ Dimmir | 5000 ng | 10-30vDC | 430mA | 230mA | 340 |
| 111807 | Brushed | RGBW Spectrum | 80+ | 5000 | 10-30vDC | 430mA | 230mA | 340 |
| 111810 | White | Warm White Dimming (Hi CRI) | 90+ | 3000 | 10-30vDC | 480mA | 260mA | 250 |
| 111828 | White | White Dimming, Red Non-Dimming, Blue Non-I | 80+ Dimmir | 5000 ng | 10-30vDC | 430mA | 230mA | 340 |
| 111827 | White | RGBW Spectrum | 80+ | 5000 | 10-30vDC | 430mA | 230mA | 340 |

^{*} Lumens, CRI & CCT applies only to white light. W=Width, H=Height, D=Depth, Dia=Diameter

| SKU | FINISH | COLOR OUTPUT | CRI* | CCT* | VOLTAGE | 12VDC | 24VDC | LUMENS † |
|--------|---------|-----------------------------------------------|---------------|------------|----------|-------|-------|-----------------|
| 111801 | Brushed | Warm White Dimming (Hi CRI) | 90+ | 3000 | 10-30vDC | 480mA | 260mA | 250 |
| 111800 | Brushed | White Dimming, Red Non-Dimming, Blue Non-E | 80+)immin | 5000 ig | 10-30vDC | 430mA | 230mA | 340 |
| 111830 | Brushed | RGBW Spectrum | 80+ | 5000 | 10-30vDC | 480mA | 230mA | 340 |
| 111803 | White | Warm White Dimming (Hi CRI) | 90+ | 3000 | 10-30vDC | 480mA | 260mA | 250 |
| 111802 | White | White Dimming, Red Non-Dimming, Blue Non-D | 80+)immin | 5000 ig | 10-30vDC | 430mA | 230mA | 340 |
| 111831 | White | RGBW Spectrum | 80+ | 5000 | 10-30vDC | 430mA | 230mA | 340 |

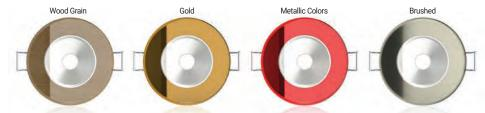
[†] Integrating sphere measured lumens within 1 minute of initial startup





The Illusion Series by Lumitec

The Illusion Series is our latest family of products guaranteed to add a new level of sophistication and refinement to the Lumitec line up. Designed to have an ultra-thin profile with a seamless clean look, Illusion Series products incorporate state-of-the-art industry-first materials and manufacturing processes. Unique in styling and highly versatile in appearance options the Illusion Down Light will launch the series.



Advanced manufacturing techniques will allow for the face of the Illusion light to be highly customizable. For more information on this feature contact your account representative.



Illusion™ Down Light

Introducing the Illusion Down Light . Sleek and stylish with an ultra-thin bezel-free design the Illusion Down Light provides for a seamless flush mount integration on hardtops, arches, and salon ceilings. Boasting chemically hardened wafer-thin glass with a shorter mounting depth than the Mirage, Illusion retains the convenient butterfly clip mounting system for no exposed fasteners. Advanced manufacturing techniques allow for the light face to adapt multiple finish options including the "illusion" of a bezel, on the one piece, flush mounted, easy to clean face. The Illusion Series Down Light will include a new "Light to Sound" synchronization feature when paired to a compatible Poco module. Color output options will include warm white/spectrum, cool white/spectrum, and single color warm and cool white output. IP67 compliant.

| WHITE | WHITE/MIRROR ACCENT | BLACK | COLOR OUTPUT | CRI* | CCT* | VOLTAGE | 12VDC | 24VDC | LUMENS† |
|--------|---------------------|--------|--------------------------|------|------|----------|-------|-------|---------|
| 117123 | 117133 | 117153 | White Non-Dimming | 80+ | 5000 | 10-30vDC | 360mA | 180mA | 172 |
| 117129 | 117139 | 117159 | Warm White Dimming | 90+ | 3000 | 10-30vDC | 480mA | 260mA | 300 |
| 117127 | 117137 | 117157 | RGBW Cool White Spectrum | 80+ | 5000 | 10-30vDC | 430mA | 230mA | 380 |
| 117125 | 117135 | 117155 | RGBW Warm White Spectrum | 80+ | 5000 | 10-30vDC | 430mA | 230mA | 380 |

^{*} Lumens, CRI & CCT applies only to white light. W=Width, H=Height, D=Depth, Dia=Diameter

^{**}Only 6 watt lights, have output greater than a 20 watt halogen in white mode

[†] Integrating sphere measured lumens within 1 minute of initial startup







POSITIONABLE MIRAGE

Mirage/Positionable Mirage/Square Mirage Flush Mount Down Lights

The Mirage Down Light series remain the best-performing down lights in the category. Delivering incredible output and a profile that is among the slimmest in the industry. Completely sealed and IP67 rated, it is perfectly suited for a variety of indoor or outdoor overhead lighting needs. Output options include architectural-grade High CRI warm white, white/blue/red multi-color, and RGBW Spectrum, offering nearly infinite output color possibilities.

The Mirage series now include positionable (gimbal) and square models. The Positionable Mirage offers up to 30 degrees of pivot for wall wash, art lighting, and other dramatic lighting effects. The Square Mirage blends harmoniously with today's more contemporary and forward-thinking designs. All boast Mirage's industry-leading output, features, and contemporary good looks.

Mirage Features:

















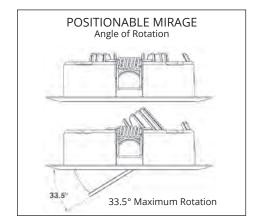




















3.45" W X 3.45" H X 1" D Mounting Hole Size: 2" Dia.







Glass

SQUARE MIRAGE

Available in 6 watt outputs or 3 watt "white non-dimming"



| SKU: White | Glass | Polished | COLOR OUTPUT | CRI* | CCT* | VOLTAGE | 12VDC | 24VDC | LUMENS [†] |
|------------|-------------|----------|--------------------------------------------------|------|------|----------|-------|-------|---------------------|
| MIRAGE | | | | | | | | | |
| 113120 | 113190 | 113110 | White Non-Dimming, Red Non-Dimming, | 80+ | 5000 | 10-30vDC | 430mA | 230mA | 380 |
| | | | Blue Non-Dimming, Purple Non-Dimming | | | | | | |
| 113123 | 113193 | 113113 | White (Dimming 3PD Only) | 80+ | 5000 | 10-30vDC | 360mA | 180mA | 172 |
| 113128 | 113198 | 113118 | White Dimming, Red Non-Dimming, Blue Non-Dimming | 80+ | 5000 | 10-30vDC | 430mA | 230mA | 380 |
| 113129 | 113199 | 113119 | Warm White Dimming (Hi CRI) | 90+ | 3000 | 10-30vDC | 480mA | 260mA | 300 |
| 113127 | 113197 | 113117 | RGBW Spectrum | 80+ | 5000 | 10-30vDC | 430mA | 230mA | 380 |
| SQUARE N | IIRAGE | | | | | | | | |
| 116128 | 116198 | 116118 | White Dimming, Red Non-Dimming, Blue Non-Dimming | 80+ | 5000 | 10-30vDC | 430mA | 230mA | 380 |
| 116129 | 116199 | 116119 | Warm White Dimming (Hi CRI) | 90+ | 3000 | 10-30vDC | 480mA | 260mA | 300 |
| 116127 | 116197 | 116117 | RGBW Spectrum | 80+ | 5000 | 10-30vDC | 430mA | 230mA | 380 |
| POSITION | ABLE MIRAGE | | | | | | | | |
| 115128 | N/A | 115118 | White Dimming, Red Non-Dimming, Blue Non-Dimming | 80+ | 5000 | 10-30vDC | 430mA | 230mA | 380 |
| 115129 | N/A | 115119 | Warm White Dimming (Hi CRI) | 90+ | 3000 | 10-30vDC | 480mA | 260mA | 300 |
| 115127 | N/A | 115117 | RGBW Spectrum | 80+ | 5000 | 10-30vDC | 430mA | 230mA | 380 |
| | | | | | | | | | |

^{*} Lumens, CRI & CCT applies only to white light. W=Width, H=Height, D=Depth, Dia=Diameter

^{**}Only 6 watt lights, have output greater than a 20 watt halogen in white mode † Integrating sphere measured lumens within 1 minute of initial startup



2" Dia. X 0.75" D Mounting Hole Size: 1.25" Dia.











Halo

Class-leading output, weatherproof construction, and one of the simplest installations in the industry. With a shallow-depth profile (less than 1/2" mounting depth) and a secure composite mounting system, the lights are ideal for a variety of indoor and outdoor uses. Intelligent circuitry enables advanced features like dimming and multi-color control without external control modules, specialized switches, or additional wire runs. Completely sealed and IP67 compliant.

Halo/Orbit Features:

















3 Year











Orbit

Orbit Down Lights stand apart from the crowd with a shallow-depth profile (less than 1/2" mounting depth) and a secure composite mounting system. The lights are ideal for a variety of indoor and outdoor uses (IP67 compliant).

The Orbit Retrofit Kit covers oversized holes (1.875" to 2.750") from old style halogen lights. The ingenious clamp-in design has no exposed fasteners for a clean look inside and out.



Only available in 3 watt outputs

| ALO . | ORBIT |
|-------|-------|
| | |

| BRUSHED | WHITE | BRUSHED | WHITE | COLOR OUTPUT | CRI* | CCT* | VOLTAGE | 12VDC | 24VDC | LUMENS† |
|---------|--------|---------|--------|-----------------------------------------------------------------------------|------|------|----------|-------|-------|---------|
| 112800 | 112820 | 112500 | 112520 | White Non-Dimming, Red Non-Dimming, Blue Non-Dimming, Purple Non-Dimming | 80+ | 5000 | 10-30vDC | 430mA | 230mA | 340 |
| 112803 | 112823 | 112503 | 112523 | White (Dimming 3PD Only) | 80+ | 5000 | 10-30vDC | 360mA | 180mA | 160 |
| 112808 | 112828 | 112508 | 112528 | White Dimming, Red Non-Dimming, Blue Non-Dimming | 80+ | 5000 | 10-30vDC | 430mA | 230mA | 340 |
| 112809 | 112829 | 112509 | 112529 | Warm White Dimming (Hi CRI) | 90+ | 3000 | 10-30vDC | 480mA | 260mA | 250 |
| 112807 | 112827 | 112507 | 112527 | RGBW Spectrum | 80+ | 5000 | 10-30vDC | 430mA | 230mA | 340 |

^{*} Lumens, CRI & CCT applies only to white light. W=Width, H=Height, D=Depth, Dia=Diameter

[†] Integrating sphere measured lumens within 1 minute of initial startup







Touch Dome

Brilliant, innovative with a completely sealed design and no O-rings, baffles, or switches to wear out. Touch Dome promises reliable "touch" operation even when wet or wearing gloves. The proprietary Optical Field Sense technology provides on/off, color change, and even dimming. Ideal for switch free locations like galleys and heads. Touch Dome is beautifully designed and elegantly functional.

Aurora Flush Mount Dome Light

The Aurora Dome Light has been a long-standing favorite of OEMs, installers, and end-users. Loved for its faultless reliability, versatility, and performance. The Aurora Flush Mount Dome Light is one of the new additions to Lumitec's popular Contour line and offers a sleek, fully integrated design. Like its surface-mount sibling, output color and light intensity can be easily adjusted with a simple rotation of the bezel.

Aurora Surface Mount Dome Light

The high-quality Aurora Surface Mount Dome Light stands apart from other LED replacements for ubiquitous dome lights. Bright, with wide even light, a clean look, and an reliable, intuitive switch. Aurora offers multiple dual-color output options with dimming, IP67 immersion protection and a notable level of superior quality. It's no surprise that Aurora is a top seller with our OEM customers.

| Touch [|)ome | | | | | | | |
|---------|-----------------|--------------------------------|------|------|----------|-------|-------|---------------------|
| SKU | FINISH | COLOR OUTPUT | CRI* | CCT* | VOLTAGE | 12VDC | 24VDC | LUMENS [†] |
| 101097 | Stainless Steel | White Dimming, Blue Dimming | 70+ | 5000 | 10-30vDC | 410mA | 215mA | 244 |
| 101098 | Stainless Steel | White Dimming, Red Dimming | 70+ | 5000 | 10-30vDC | 410mA | 215mA | 244 |
| Aurora | Flush Mount | | | | | | | |
| SKU | FINISH | COLOR OUTPUT | CRI* | CCT* | VOLTAGE | 12VDC | 24VDC | LUMENS [†] |
| 101606 | White | White Dimming, Blue Dimming | 70+ | 5000 | 10-30vDC | 330mA | 210mA | 180 |
| 101605 | White | White Dimming, | 70+ | 5000 | 10-30vDC | 330mA | 210mA | 180 |

| Aurora : | Surface Mount | | | | | | | |
|----------|-----------------|--------------------------------|------|------|----------|-------|-------|---------------------|
| SKU | FINISH | COLOR OUTPUT | CRI* | CCT* | VOLTAGE | 12VDC | 24VDC | LUMENS [†] |
| 101138 | Stainless Steel | White Dimming, Blue Dimming | 70+ | 5000 | 10-30vDC | 330mA | 210mA | 180 |
| 101139 | Stainless Steel | White Dimming, Red Dimming | 70+ | 5000 | 10-30vDC | 330mA | 210mA | 180 |
| 101075 | White | White Dimming, Blue Dimming | 70+ | 5000 | 10-30vDC | 330mA | 210mA | 180 |
| 101076 | White | White Dimming, Red Dimming | 70+ | 5000 | 10-30vDC | 330mA | 210mA | 180 |
| | | | | | | | | |

^{*} Lumens, CRI & CCT applies only to white light. W=Width, H=Height, D=Depth, Dia=Diameter


[†] Integrating sphere measured lumens within 1 minute of initial startup



The unsung heroes of the lighting world, utility lights provide much needed functionally. Lumitec offers a wide range of utility lighting products, from engine room and compartment lights to full-color under gunwale lighting, that are guaranteed to complement any lighting configuration.







Moray Flex Light - With Integrated Lighting Controller

The Moray Flex Light is the only RGBW marine flex light to have an internal color output controller. This means that Moray can be connected directly to a 2-wire DC electrical system, allowing for color and dimming control with any standard on/off switch, with no external driver required. PLI enabled, Moray is also compatible with our Poco Digital Lighting Control system for advanced color control through an on-board MFD or smart device via a connected Poco module. Available in eight convenient sizes, Moray is the versatile and reliable flex light solution that will reduce wiring cost, time, and complexity.

| White | Length | COLOR OUTPUT | CRI* | CCT* | VOLTAGE | 12VDC | 24VDC I | LUMENS [†] |
|--------|--------|---------------|----------------|------|----------|-------|---------|---------------------|
| 101647 | 1.5' | RGBW Spectrum | 80+ | 5000 | 10-16vDC | 312mA | N/A | 113 |
| 101640 | 3' | RGBW Spectrum | 80+ | 5000 | 10-16vDC | 625mA | N/A | 225 |
| 101648 | 4.5' | RGBW Spectrum | 80+ | 5000 | 10-16vDC | 938mA | N/A | 338 |
| 101641 | 6' | RGBW Spectrum | 80+ | 5000 | 10-16vDC | 1.25A | N/A | 450 |
| 101649 | 7.5' | RGBW Spectrum | 80+ | 5000 | 10-16vDC | 1.56A | N/A | 563 |
| 101642 | 9' | RGBW Spectrum | 80+ | 5000 | 10-16vDC | 1.88A | N/A | 675 |
| 101650 | 10.5' | RGBW Spectrum | 80+ | 5000 | 10-16vDC | 2.19A | N/A | 788 |
| 101643 | 12' | RGBW Spectrum | 80+ | 5000 | 10-16vDC | 2.5A | N/A | 900 |

Rail2 & Mini Rail2

The versatile Rail2 12" light is available in warm white, 3-color, or full-color Spectrum output. The compact 6" Mini Rail2 is available in single color warm white, neutral white, blue, red, or full-color spectrum output. Both are ideal for interior or exterior covered spaces (downward facing orientation), and all multi-color options are Poco compatible.

| SKU | FINISH | COLOR OUTPUT | CRI* | CCT ₃ | VOLTAGE | 12VDC | 24VDC | LUMENS† |
|----------|---------|---------------------------------------------|------|------------------|----------|-------|-------|---------|
| Rail2 | | | | | | | | |
| 101243 | | White Dimming, Dimming, Blue Non-Dimming | 70+ | 5000 | 10-30vDC | 880mA | 460mA | 900 |
| 101242 | Brushed | Warm White Dimming | 80+ | 3000 | 10-30vDC | 1.3A | 600mA | 800 |
| 101283 | Brushed | RGBW Spectrum | 70+ | 5000 | 10-30vDC | 880mA | 460mA | 900 |
| Mini Rai | 2 | | | | | | | |
| 101078 | Brushed | White (Dim 3PD Only, Non PLI) | 70+ | 5000 | 10-30vDC | 360mA | 180mA | 145 |
| 101079 | Brushed | Blue (Dim 3PD Only, Non PLI) | NA | NA | 10-30vDC | 360mA | 180mA | NA |
| 101080 | Brushed | Red(Dim 3PD Only, Non PLI) | NA | NA | 10-30vDC | 160mA | 100mA | NA |
| 101241 | Brushed | Warm White (Dim 3PD Only, Non PLI) | 80+ | 3000 | 10-30vDC | 360mA | 180mA | 95 |
| 101545 | Brushed | RGBW Spectrum | 70+ | 5000 | 10-30vDC | 510mA | 280mA | 300 |

^{*} Lumens, CRI & CCT applies only to white light.

[†] Integrating sphere measured lumens within 1 minute of initial startup.







Shadow Utility Light

The Shadow surface/down light is versatile and tough, with an incredible output greater than a 20W halogen. Available with dimming and color change from a standard 2-wire hookup to any on/off switch. Completely sealed (IP67 compliant) and compatible with most PWM** LFD dimmers.



Hookup









Anywhere Light

Where can you use a light that is attractive, bright, small, completely sealed, and withstands the elements yet blends with well-appointed interiors? Well, anywhere! This surface mount light is constructed with a quality aluminum housing and is completely water sealed to withstand the elements. IP67 compliant.









Timed Toggle







Polished COLOR OUTPUT White CRI* CCT* VOLTAGE 12VDC 24VDC LUMENS* 114120 114110 White, Red, Blue, 80+ 5000 10-30vDC 430mA 230mA 380 Purple, Non-Dimming 114123 114113 White (Dim 3PD Only, Non PLI) 80+ 5000 10-30vDC 360mA 180mA 172 White Dimming, 80+ 5000 10-30vDC 430mA 230mA 114128 114118 Red, Blue, Non-Dimming, 114119 Warm White Dimming (Hi CRI) 90+ 3000 114129 10-30vDC 480mA 260mA 114127 114117 **RGBW Spectrum** 80+ 5000 10-30vDC 430mA 230mA 380

SKU **FINISH COLOR OUTPUT** CRI* **VOLTAGE 12DVC 24VDC LUMENS[†]** 101033 Brushed White Non-Dimming 70+ 5000 10-30vDC 360mA 180mA 150 101034 Brushed Blue Non-Dimming NA NA 10-30vDC 360mA 180mA NA 101035 Brushed Red Non-Dimming NA NA 10-30vDC 160mA 100mA NA Brushed 80+ 101037 RGBW Spectrum 5000 10-30vDC 430mA 230mA 320

^{*} Lumens, CRI & CCT applies only to white light.

[†] Integrating sphere measured lumens within 1 minute of initial startup.





Engine Room Light

Delivering 1,000 integrating-sphere-measured lumens and dual-color output options, Ibiza is as beautiful as it is brilliant. Designed for the harsh environment of the engine room, Ibiza's carefully engineered optical system delivers a nearly perfect 180-degree beam pattern to illuminate even the farthest, darkest corners. Ignition protected, IP67 compliant, completely sealed, and compatible with most PWM LED dimmers.



<u>IP67</u>













3 Year Warranty



NevisLT

Nevis2 5.0" W X 2.5" H X 0.63" D

Nevis2/NevisLT

Engine Room Light

With more than 1,000 integrating sphere tested lumens[†], the Nevis2 and NevisLT douses hard-to-light areas with a 180-degree spread of bright, even light. Available in white/red or white/blue and certified as ignition protected, Nevis is completely sealed, IP67 compliant and compatible with most PWM** LED dimmers. Nevis - still the original, still the best!





<u> IP67</u>















| SKU | FINISH | COLOR OUTPUT | CRI* | CCT* | VOLTAGE | 12VDC | 24VDC | LUMENS |
|--------|--------|-----------------------------|------|------|----------|-------|-------|--------|
| 101520 | White | White Non-Dimming | 70+ | 5000 | 10-30vDC | 1.3A | 600mA | 1000 |
| 101521 | White | White Dimming, Red Dimming | 70+ | 5000 | 10-30vDC | 1.3A | 600mA | 1000 |
| 101522 | White | White Dimming, Blue Dimming | 70+ | 5000 | 10-30vDC | 1.3A | 600mA | 1000 |
| 101532 | Black | White Non-Dimming | 70+ | 5000 | 10-30vDC | 1.3A | 600mA | 1000 |
| 101533 | Black | White Dimming, Red Dimming | 70+ | 5000 | 10-30vDC | 1.3A | 600mA | 1000 |
| 101534 | Black | White Dimming, Blue Dimming | 70+ | 5000 | 10-30vDC | 1.3A | 600mA | 1000 |

| SKU | COLOR OUTPUT | CRI* | CCT* | VOLTAGE | 12VD(| C 24VDC | LUMENS |
|---------|-----------------------------|------|------|----------|-------|---------|--------|
| Nevis2 | | | | | | | |
| 101147 | White Dimming, Blue Dimming | 70+ | 5000 | 10-30vDC | 1.3A | 600mA | 1000 |
| 101148 | White Dimming, Red Dimming | 70+ | 5000 | 10-30vDC | 1.3A | 600mA | 1000 |
| NevisLT | | | | | | | |
| 101296 | White Non-Dimming | 70+ | 5000 | 10-30vDC | 1.3A | 600mA | 1000 |
| | | | | | | | |

^{*} Lumens, CRI & CCT applies only to white light.

^{**} Pulse Width Modulation (PWM)

[†] Integrating sphere measured lumens within 1 minute of initial startup





Fiji Full-Color Courtesy Light

Fiji, our first full-color, 2-wire courtesy light is designed to be used in conjunction with a Poco module to provide unlimited color options at your fingertips (no TTP available). Fiji has a small footprint, no exposed fasteners, and an attractive contemporary design. Available with a direct or indirect light beam pattern and a choice of white, black or a stainless-steel finish. IP 67 rated.














Note: Sold in packs of four (4) lights.

| SKU | QUANTITY | FINISH | COLOR OUTPUT | CRI* | CCT* | VOLTAGE | 12VDC | LUMENS [†] |
|--------|------------|----------|------------------------|------|------|----------|-------|---------------------|
| 101756 | 4 per pack | Polished | RGBW Spectrum Direct | 70+ | 5000 | 10-16vDC | 33mA | 26 |
| 101763 | 4 per pack | White | RGBW Spectrum Direct | 70+ | 5000 | 10-16vDC | 33mA | 26 |
| 101758 | 4 per pack | Black | RGBW Spectrum Direct | 70+ | 5000 | 10-16vDC | 33mA | 26 |
| 101753 | 4 per pack | Polished | RGBW Spectrum Indirect | 70+ | 5000 | 10-16vDC | 33mA | 5 |
| 101754 | 4 per pack | White | RGBW Spectrum Indirect | 70+ | 5000 | 10-16vDC | 33mA | 5 |
| 101755 | 4 per pack | Black | RGBW Spectrum Indirect | 70+ | 5000 | 10-16vDC | 33mA | 5 |

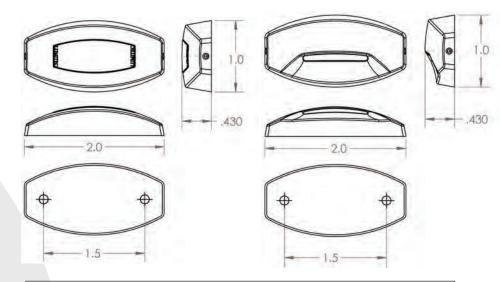
^{*} Lumens, CRI & CCT applies only to white light.





Direct Beam Pattern

Indirect Beam Pattern



Poco Module Required:

Important: The Fiji courtesy light is required to be connected to a Poco Module for color control (no TTP available).



[†] Integrating sphere measured lumens within 1 minute of initial startup

^{*} Lumens, CRI & CCT applies only to white light.

[†] Integrating sphere measured lumens within 1 minute of initial startup



Echo

1.24" Dia. X 0.75" D Mounting Hole Size: 0.6875" Dia. (11/16)



Andros

1.0" W X 1.0" H X 0.50" D



Exuma

0.98" Dia. X 0.44" D



Aruba

0.93" Dia. X 0.50" D Mounting Hole Size: 0.6875" Dia. (11/16)



Barbados

1.81" W X 1.15" H X 0.53" D

Courtesy & Accent Lights

Small, attractive, and discreet, these accent lights offer more light output than many "full size" overhead lights. All measure about 1" in diameter or less. Echo is clean, almost flush, and easy to install. Andros and Aruba offer a wide bright indirect beam. Exuma and Barbados are surface mount and fit almost anywhere. All suitable for interior or exterior courtesy and accent lighting needs. Fully sealed, IP67 compliant. Not compatible with Poco module or 24 vDC systems.















TECHNICAL SPECIFICATIONS FOR ALL MODELS

| Voltage | 10-16vDC |
|---------|-------------------|
| 12vDC | 45mA |
| CRI | 70+ (White Only) |
| CCT | 5000 (White Only) |
| CCT | 3000 (Warm White) |
| Lumens† | 45 (White Only) |

| | ECH | 10 | ANDRO | s | EXUM | A | ARUBA | BARBADOS |
|--------------|---------|--------|-------------|--------|-------------|--------|-----------|----------|
| COLOR OUTPUT | BRUSHED | WHITE | POLISHED SS | WHITE | POLISHED SS | WHITE | STAINLESS | BLACK |
| White Light | 112203 | 112223 | 101043 | 101046 | 101049 | 101052 | 101144 | 101059 |
| Blue Light | 112204 | 112224 | 101044 | 101047 | 101050 | 101053 | 101145 | 101060 |
| Red Light | 112205 | 112225 | 101045 | 101048 | 101051 | 101054 | 101146 | 101061 |
| Warm White | 101227 | 101228 | 101223 | 101224 | 101225 | 101226 | 101230 | NA |

^{*} Lumens, CRI & CCT applies only to white light. W=Width, H=Height, D=Depth, Dia=Diameter

[†] Integrating sphere measured lumens within 1 minute of initial startup

Underwater Lighting

Known the world over for their performance and reliability, Lumitec's underwater lighting is the benchmark in the industry. With a wide range of products, a reputation for innovation, and a commitment to quality, Lumitec underwater products will continue to set the standard for many years to come.







Al-New SeaBlazeX3



2024 will see the introduction of the all-new SeaBlazeX3.
7,000+ lumens of output with a lower profile - up to 50% less than the current X2, and a fresh newly designed emitter array.

New features will include, for the first time a "Light to Sound" capability when paired with a compatible Poco module.

SeaBlazeX3 will retain the same bronze construction and hole pattern as the X2, making upgrades easy and pricing is expected to be comparable to the current model. Production launch date for the new SeaBlazeX3 is estimated to be mid-2024.



SeaBlazeX2™

SeaBlazeX2 continues the legacy of the phenomenally successful SeaBlazeX series. The dual-color SeaBlazeX2 offers an internally synchronized white/blue crossfade mode as well as white or blue color output. The Spectrum offers a nearly limitless palette of intense, vivid colors complemented with a relaxing color cycle mode. Both versions deliver more than 6,000 lumens, easy surface mount installation, require no external drivers, Poco digital lighting control system compatibility, and a pedigree of reliability recognized the world over. SeaBlazeX2 is available with a bronze or polished finish option.









Timed Toggle







Power Li

(()





| SKU | HOUSING | COLOR OUTPUT | CRI* | CCT* | VOLTAGE | 12VDC | 24VDC | LUMENS† |
|--------|----------|-----------------------|------|------|----------|-------|-------|---------|
| 101516 | Bronze | Dual-Color White/Blue | 70+ | 6500 | 10-30vDC | 5A | 2.5A | 6000+ |
| 101592 | Polished | Dual-Color White/Blue | 70+ | 6500 | 10-30vDC | 5A | 2.5A | 6000+ |
| 101515 | Bronze | RGBW Spectrum | 70+ | 6500 | 10-30vDC | 5A | 2.5A | 6000+ |
| 101591 | Polished | RGBW Spectrum | 70+ | 6500 | 10-30vDC | 5A | 2.5A | 6000+ |

^{*} Lumens, CRI & CCT applies only to white light. W=Width, H=Height, D=Depth, Dia=Diameter

[†] Integrating sphere measured lumens within 1 minute of initial startup



8"W X 2" H X 0.67"D Mounting Hole Size: 0.5" Dia. 6,000+ Lumens





SeaBlaze™ Typhoon Through-Hull Underwater Light

The evolution of the SeaBlaze underwater light series continues with the Typhoon Through-Hull Underwater Light. Typhoon sets a new standard for performance, reliability, and value in through-hull underwater lighting. Delivering more than 10,000 measured lumens (white) and a modular guick-change design for easy in-water service and upgrades. An innovative internal relay simplifies wiring and significantly reduces installation costs and complexity. Solid bronze housing requires a 3" mounting hole (3.625" flush mount). Full-color control using any standard on/off switch or use Lumitec's Poco Digital Lighting Control (sold separately) for even more advanced features.



RGBW















Javelin600X

Style and performance unite to create the Javelin 600X underwater light. Designed for high-performance boats, the Javelin 600X is constructed from a solid naval bronze housing with a proprietary plating process for a brilliant high luster finish. Leveraging the same "smart light" technology found in our market-leading SeaBlazeX2 series Javelin offers the same high performance, full-color RGBW output, simple surface mount installation, and the ease of operation only found in Lumitec products. Javelin is PLI enabled and fully compatible with our Poco Digital Lighting Control System.





















CRI* CCT* VOLTAGE 12VDC 24VDC LUMENS† MOUNT COLOR OUTPUT SKU 10-30vDC 10A 101448 Transom Dual-Color White/Blue, Cross Fade 70+ 6500 4.5A 10,000+ Transom RGBW Spectrum 10-30vDC 10A 4.5A 10,000+ 101449 6500 101450 Flush Dual-Color White/Blue, Cross Fade 70+ 6500 10-30vDC 10A 4.5A 10,000+ Flush **RGBW Spectrum** 10A 4.5A 101451 70+ 6500 10-30vDC 10,000+

HOUSING **COLOR OUTPUT** CRI* CCT* VOLTAGE 12VDC 24VDC LUMENS[†] SKU 101705 Polished **RGBW Spectrum** 70+ 6500 10-30vDC 5A 2.5A 6000+

^{*} Lumens, CRI & CCT applies only to white light.

W=Width, H=Height, D=Depth, Dia=Diameter

[†] Integrating sphere measured lumens within 1 minute of initial startup



890+ Lumens

750+ Lumens



Single colors sold as a pair.



Spectrum light sold individually.

SeaBlaze™ Quattro

The SeaBlaze Quattro leverages the technology of its big brother, the SeaBlazeX2 in a more cost-effective package. Quattro boasts more than 2,000 lumens, includes a cross fade and color cycle mode, and is constructed of a marine-grade bronze housing with heat-tempered glass. Available in dual-color white/blue or dazzling full-color Spectrum output. The SeaBlaze Quattro is the new standard for high-performance value in underwater lighting.

















SeaBlaze™ Mini

SeaBlaze Mini packs a surprising punch! Leveraging many of the technologies utilized in our market-leading SeaBlaze series, ensuring years of trouble-free service. Available with a full-color Spectrum (750 lumens[†]) option that is Poco System compatible there is simply no better value in underwater lighting. SeaBlaze Mini and SeaBlaze Mini Spectrum are perfect for smaller trailer boats, skiffs, or dinghies. Single color lights are sold as a pair.









<u>IP68</u> IP Rated





Dry Operation

European





| SKU | HOUSING | COLOR OUTPUT | CRI* | CCT* | VOLTAGE | 12VDC | 24VDC | LUMENS† |
|--------|---------|-----------------------|------|------|----------|-------|-------|---------|
| 101511 | Bronze | Dual Color White/Blue | 70+ | 6500 | 10-30vDC | 2.1A | 1.1A | 2000 |
| 101510 | Bronze | RGBW Spectrum | 70+ | 6500 | 10-30vDC | 2.1A | 1.1A | 2000 |

| SKU | COLOR OUTPUT | CRI* | CCT* | VOLTAGE | 12VDC | 24VDC | LUMENS† |
|--------|-------------------|------|------|----------|-------|-------|---------|
| 101245 | White Non-Dimming | 70+ | 6500 | 10-30vDC | 990mA | 450mA | 890 |
| 101246 | Blue Non-Dimming | NA | NA | 10-30vDC | 990mA | 450mA | NA |
| 101832 | RGBW Spectrum | 70+ | 6500 | 10-30vDC | 580mA | 320mA | 690 |

^{*} Lumens, CRI & CCT applies only to white light. W=Width, H=Height, D=Depth, Dia=Diameter

[†] Integrating sphere measured lumens within 1 minute of initial startup





6,000+ umens

top of light



2,000+ Lumens



750+ Lumens





3" Dia. X 1.2" D Power Line



Zambezi X2™

Surface Mount Underwater Light

The most powerful option of the Zambezi™ Series the Zambezi X2 outputs over 6,000 lumens and is compatible with our award-winning Poco Digital Lighting Control system, providing advance color control via a compatible MFD or connected smart device (Poco module is required). Choose from two color output options, brilliant dual-color white/blue or dazzling full-color Spectrum output. Perfect for mounting on typical transducer/accessory brackets.

Zambezi™ Quattro

Surface Mount Underwater Light

The most powerful option of the Zambezi™ Series the Zambezi X2 outputs over 6,000 lumens and is compatible with our award-winning Poco Digital Lighting Control system, providing advance color control via a compatible MFD or connected smart device (Poco module is required). Choose from two color output options, brilliant dual-color white/blue or dazzling fullcolor Spectrum output. Perfect for mounting on typical transducer/accessory brackets.

Zambezi™ Mini

Surface Mount Underwater Light

Perfect for smaller pontoons and skiffs, Zambezi Mini is small, easy to mount, easy on the wallet, yet packs a visual punch. Choose single-color or fullcolor Spectrum. Color selection is simple and can be controlled from a standard power switch, or pair with a Poco module (sold separately) for advanced color control through an on board MFD of connected smart device via the Poco app.

Zambezi X2

| SKU | COLOR OUTPUT | | CCT* | VOLTAGE | 12VD0 | 24VD0 | LUMENS [†] |
|--------|-----------------------------------|-----|------|----------|-------|-------|---------------------|
| 101708 | Dual Color White/Blue, Cross Fade | 70+ | 6500 | 10-30vDC | 5A | 2.5A | 6000 |
| 101700 | RGBW Spectrum | 70+ | 6500 | 10-30vDC | 5A | 2.5A | 6000 |

Zambezi Quattro

| SKU | J | COLOR OUTPUT | CRI* | CCT* | VOLTAGE | 12VDC | 24VDC | LUMENS [†] |
|------|-----|-----------------------------------|------|------|----------|-------|-------|---------------------|
| 1014 | 459 | Dual Color White/Blue, Cross Fade | 70+ | 6500 | 10-30vDC | 2.1A | 1.1A | 2000 |
| 1014 | 460 | RGBW Spectrum | 70+ | 6500 | 10-30vDC | 2.1A | 1.1A | 2000 |

Zambezi Mini

4" Dia. X 1.6" D

| SKU | COLOR OUTPUT | CRI* | CCT* | VOLTAGE | 12VDC | 24VDC | LUMENS† |
|--------|-------------------|------|------|----------|-------|-------|---------|
| 101456 | White Non-Dimming | 70+ | 6500 | 10-30vDC | 990mA | 450mA | 890 |
| 101457 | Blue Non-Dimming | NA | NA | 10-30vDC | 990mA | 450mA | NA |
| 101833 | RGBW Spectrum | 70+ | 6500 | 10-30vDC | 580mA | 320mA | 690 |

^{*} Lumens, CRI & CCT applies only to white light. W=Width, H=Height, D=Depth, Dia=Diameter


[†] Integrating sphere measured lumens within 1 minute of initial startup







0.88" Dia. X 0.50" D Mounting Hole Size: 0.6875" Dia. (11/16)



Lutra

Livewell/Utility Light

Bright, durable, and completely water sealed, the Lutra is built for the harsh environment of livewells and fish boxes. With more than four times the lumen output of other livewell lights, Lutra is ideal for today's larger livewells, fish boxes, and splash wells. Full-color spectrum output, PLI and TTP enabled, Lutra is compatible with the Poco Digital Lighting Control system for seamless color integration into any on board lighting scheme. IP68 compliant.



Power Line Instruction Color Match













Color Cycle

Newt

Livewell/Utility Light

Small, convenient, and extremely durable, the Newt is the go anywhere fully submersible utility light. Perfect for livewell and splashwell locations, Newt provides just enough light where you need it most. Available in four single-color output options, the Newt is the costeffective solution for all wet area locations. Completely water sealed, IP68 compliant. 12 vDC system only.















| SKU | FINISH | COLOR OUTPUT | CRI* | CCT* | VOLTAGE | 12VDC | 24VDC | LUMENS [†] |
|--------|--------|---------------|------|------|----------|-------|-------|---------------------|
| 101621 | White | RGBW Spectrum | 80+ | 5000 | 10-30vDC | 430mA | 230mA | 340 |

| SKU | COLOR OUTPUT | CRI* | CCT* | VOLTAGE | 12VD0 | 24VDC | LUMENS |
|--------|-------------------------|------|------|----------|-------|-------|--------|
| 101084 | White, Non-Dimming | 70+ | 5000 | 10-16vDC | 45mA | N/A | 45 |
| 101085 | Blue, Non-Dimming | 70+ | 5000 | 10-16vDC | 45mA | N/A | 45 |
| 101086 | Red, Non-Dimming | 70+ | 5000 | 10-16vDC | 45mA | N/A | 45 |
| 101240 | Warm White, Non-Dimming | 90+ | 3000 | 10-16vDC | 45mA | N/A | 45 |

^{*} Lumens, CRI & CCT applies only to white light.

^{**} Pulse Width Modulation (PWM)

[†] Integrating sphere measured lumens within 1 minute of initial startup





12" Length is Available on Manual Folding Base ONLY



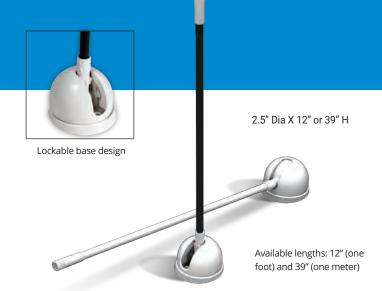
Masthead 360 All-Round Anchor Combo Light

Stylish and sophisticated the Contour Masthead 360 All-Round Anchor Combo Light takes masthead combo lights to a whole new level. An innovative approach to the design dramatically reduces the lights profile and weight, making this Contour Masthead/Anchor Combo Light the slimmest and lightest on the market. Meeting USCG and NMMA C5 2021 standards, rated to 3 nautical miles the Contour Masthead/Anchor Combo Light is available in a 12" and 39" (1m) length with three mounting options – a motorized base, manual folding base, and antenna mount. Available with a white or black finish. IP67 compliant.

12" lengths are available on the manual folding option only.

| | | 9 1 | , | | | | |
|--------|-----------------|--------------|--------|----------|-------|-------|------------|
| SKU | FINISH/MOUNT | COLOR OUTPUT | LENGTH | VOLTAGE | 12VDC | 24VDC | VISIBILITY |
| 101900 | White/Folding | White | 12" | 10-30vDC | 185mA | 95mA | 3NM |
| 101901 | Black/Folding | White | 12" | 10-30vDC | 185mA | 95mA | 3NM |
| 101902 | White/Folding | White | 39" | 10-30vDC | 185mA | 95mA | 3NM |
| 101903 | Black/Folding | White | 39" | 10-30vDC | 185mA | 95mA | 3NM |
| 101904 | White/Antenna | White | 39" | 10-30vDC | 185mA | 95mA | 3NM |
| 101905 | Black/Antenna | White | 39" | 10-30vDC | 185mA | 95mA | 3NM |
| 101906 | White/Motorized | White | 39" | 10-30vDC | 185mA | 95mA | 3NM |
| 101907 | Black/Motorized | White | 39" | 10-30vDC | 185mA | 95mA | 3NM |

Conforms to ABYC A16 Standard Meets USCG requirements: 0-50 meters vessels



Anchor Light

The Contour Anchor Light has the slimmest profile of any anchor light in the industry with a lightweight design and a locking retractable base. The convenient folding base boasts a small footprint, making for easy storage of the light during transportation. Set the light up in a snap with this innovative simple design and lock the light into position for worry-free use. Available in 12" and 39" (1M) lengths with a white or black shaft. U.S. Coast Guard approved 2nm.









CONTOUR

| SKU | HOUSING | COLOR OUTPUT | LENGTH | VOLTAGE | 12VDC | 24VDC | VISIBILITY |
|--------|-------------|--------------|--------|----------|-------|-------|------------|
| 101585 | Black Shaft | White | 12" | 10-30vDC | 80mA | 45mA | 2NM |
| 101584 | Black Shaft | White | 39" | 10-30vDC | 80mA | 45mA | 2NM |
| 101692 | White Shaft | White | 12" | 10-30vDC | 80mA | 45mA | 2NM |
| 101693 | White Shaft | White | 39" | 10-30vDC | 80mA | 45mA | 2NM |

Conforms to ABYC A16 Standard Meets USCG requirements: 0-50 meters vessels





Contour's drop-in series leverages a single, symmetrical universal pocket design that is molded into the hardtop during the manufacturing process, for a low profile with no exposed fasteners. A clean, modern monochromatic finish adds to the seamless integration with careful consideration given to mating the draft angles and part radii. U.S. Coast Guard approved to 2nm.















Inset Navigation Light (Port/Starboard/Stern)

Designed specifically for custom builders, Contour's inset series is designed to be inset into the face of a hardtop or pilothouse with no exposed fasteners. Its small appearance make it almost disappear, but the output is more than large enough to exceed U.S. Coast Guard's 2nm requirements. U.S. Coast Guard approved 2nm for vessels up to 50m/165 feet.













| SKU | FINISH | COLOR OUTPUT | VOLTAGE | 12VDC | 24VDC | VISIBILITY |
|--------|--------|-----------------|----------|-------|-------|------------|
| 101554 | White | Port/Red | 10-30vDC | 26mA | 15mA | 2NM |
| 101555 | White | Starboard/Green | 10-30vDC | 21mA | 13mA | 2NM |
| 101556 | White | Stern/White | 10-30vDC | 18mA | 12mA | 2NM |

Conforms to ABYC A16 Standard Meets USCG requirements: 0-50 meters vessels

| SKU | FINISH | COLOR OUTPUT | VOLTAGE | 12VDC | 24VDC | VISIBILITY |
|--------|--------|-----------------|----------|-------|-------|------------|
| 101574 | White | Port/Red | 10-30vDC | 26mA | 15mA | 2NM |
| 101575 | White | Starboard/Green | 10-30vDC | 21mA | 13mA | 2NM |
| 101576 | White | Stern/White | 10-30vDC | 18mA | 12mA | 2NM |

Conforms to ABYC A16 Standard Meets USCG requirements: 0-50 meters vessels

^{*} Lumens, CRI & CCT applies only to white light. W=Width, H=Height, D=Depth, Dia=Diameter

[†] Integrating sphere measured lumens within 1 minute of initial startup

Nav/Docking Combination Light

Mold Mount 4"W X 1H X 1.8" D **Requires Custom Mold**





Combination Navigation/Docking Light

Innovation – plain and simple. Lumitec's engineers have combined a bright, sharp 1,000 lumen dock light with a U.S. Coast Guard approved 2nm navigation light. This innovative, easy to install, great looking, combination light is designed to be molded into the hardtop during the manufacturing process resulting in a very clean profile, and all the reliability you've come to expect from the Lumitec brand.











| SKU | FINISH | COLOR OUTPUT | VOLTAGE | 12VDC | 24VDC | VISIBILITY |
|--------|--------|-----------------------------|----------|-------|-------|------------|
| 101582 | White | Port/Red/Flood White | 10-30vDC | 26mA | 15mA | 2NM |
| 101583 | White | Starboard/Green/Flood White | 10-30vDC | 21mA | 13mA | 2NM |

Conforms to ABYC A16 Standard Meets USCG requirements: 0-50 meters vessels

Built-in Floodlight (applies to all SKU numbers)

White Non-Dimming | CRI-70+ | CCT-5000 | Voltage-10-30vDC | 1.3A @12vDC | 600mA @ 24vDC | 1000 Lumens

Composite Navigation Light



Surface Mount Navigation Lights

For retrofit and new applications where a molded-in pocket is not possible or practical, we offer our surface mount navigation lights. Clean styling and unmatched reliability. Choose classic aluminum half-round design for mounting to vertical surfaces, or the more contemporary composite version for horizontal mounting surfaces. U.S. Coast Guard approved 2nm for vessels up to 50m/165 feet.









Composite Navigation Light

| SKU | FINISH | COLOR OUTPUT | VOLTAGE | 12VDC | 24VDC | VISIBILITY |
|--------|--------|-----------------|----------|-------|-------|------------|
| 101596 | White | Port/Red | 10-30vDC | 26mA | 15mA | 2NM |
| 101597 | White | Starboard/Green | 10-30vDC | 21mA | 13mA | 2NM |
| 101598 | White | Stern/White | 10-30vDC | 18mA | 12mA | 2NM |

Conforms to ABYC A16 Standard Meets USCG requirements: 0-50 meters vessels

Classic Aluminum Navigation Light

| SKU | FINISH | COLOR OUTPUT | VOLTAGE | 12VDC | 24VDC | VISIBILITY |
|--------|---------|-----------------|----------|-------|-------|------------|
| 101577 | Brushed | Port/Red | 10-30vDC | 26mA | 15mA | 2NM |
| 101578 | Brushed | Starboard/Green | 10-30vDC | 21mA | 13mA | 2NM |

Conforms to ABYC A16 Standard Meets USCG requirements: 0-50 meters vessels

^{*} Lumens, CRI & CCT applies only to white light. W=Width, H=Height, D=Depth, Dia=Diameter







Mantis™

Dock Lighting Kit

The Mantis Dock Light Kit leverages the cutting-edge Quattro Spectrum underwater light (3 lights included), but adds an innovative zip-mount universal mounting system for ease of installation - lights mount easily to square or round pilings. Select a mesmerizing full-color RGBW crossfade, bright fish-attracting white (2000+ lumens), or virtually any user-selected color output. The 150w power supply is housed in a durable weatherproof enclosure (4 light max) and will conveniently plug into any Dry Operation standard 110vAC GFCI outlet (110vAC only*). All wiring, connectors, light mounts, and hardware are included. 3-year warranty on electrical parts.











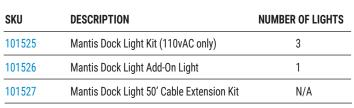












^{*} The Mantis Dock Light Kit can only be connected to 110vAC and not 220vAC. 220vAC custom kits are available upon request. Contact your sales representative for more product information.





Kraken™

Dock Lighting System

The Kraken Dock Lighting System is carefully designed to be powerful and robust enough for most commercial applications, but versatile enough for larger residential installations. One Kraken Command Box (110vAc or 220vAC compatible) powers and controls up to six (6) Kraken underwater lights (sold separately), each outputting more than 6,000 lumens (white output). Kraken underwater lights are based on our field-proven SeaBlazeX2 platform and are available in dual-color white/blue, or full-color RGBW output. Add the Nautilus Piling Light and Scallop Pathway Light for walkways and decks, and control it all from your smartphone, tablet, or connected smart device.



















| SKU | DESCRIPTION | NUMBER OF LIGHTS |
|--------|-------------------------------------------|------------------|
| 101636 | Kraken Dock Light - dual color white/blue | 1 |
| 101637 | Kraken Dock Light - RGBW Spectrum | 1 |
| 101638 | Kraken Command Box (with Poco) | N/A |
| 101680 | Kraken Secondary Box (no Poco) | N/A |

The Kraken Dock Light System leverages SeaBlazeX2 technology. Refer to the underwater light section for specifications on this light.

The Mantis Dock Light Kit leverages SeaBlaze Quattro technology. Refer to the underwater light section for specifications on this light.





Polished Bronze

Scallop Surface Mount Pathway Light

With a sleek, low-profile design Lumitec's Scallop Pathway Light is the world's first ADA-compliant, PLI-compatible, dock, and pathway light. The carefully engineered beam-angle minimizes glare while illuminating walkway surfaces. Scallop is available in a hand-polished 316 stainless steel or hand-polished bronze finish. Choose from warm white or RGBW full-color output. The Scallop light is PLI and TTP enabled, meaning it can be added to a Mantis dock light kit or designed into a Kraken dock light system. Completely water sealed and IP67 compliant.



RGBW Full-Color















3 Year

SKU HOUSING **COLOR OUTPUT** CRI* CCT* VOLTAGE 12VDC 24VDC LUMENS† 101627 Stainless Steel Spectrum (cool wht) 70+ 5000 10-30vDC 340mA 190mA 100 5000 10-30vDC 340mA 190mA 100 101628 **Bronze** Spectrum (cool wht) 101672 Stainless Steel Spectrum (warm wht) 80+ 3000 10-30vDC 340mA 190mA 80 80 101673 Bronze Spectrum (warm wht) 80+ 3000 10-30vDC 340mA 190mA 80 Stainless Steel White (warm wht) 80+ 3000 10-30vDC 340mA 190mA 101629 101630 White (warm wht) +08 3000 10-30vDC 340mA 190mA 80 Bronze



Polished Bronze 1.6"W X 4.2"H X 1.5"D

Power Supply

A 150w power supply is available for above water lighting.

SKU: 101528



Nautilus

Polished

Stainless

Steel

Surface Mount Piling Light

Small, clean, and versatile, Nautilus is perfect for pilings, posts, pathways, and wall-wash applications. Surface mountable with included adapter for curved for flat mounting locations. Nautilus is available in a handpolished 316 stainless steel or hand-polished bronze finish. Choose from warm white or RGBW full-color output. The Nautilus light is PLI and TTP enabled, meaning it can be added to a Mantis dock light kit or designed into a Kraken dock light system. Completely water sealed and IP67 compliant.











Timed Toggle













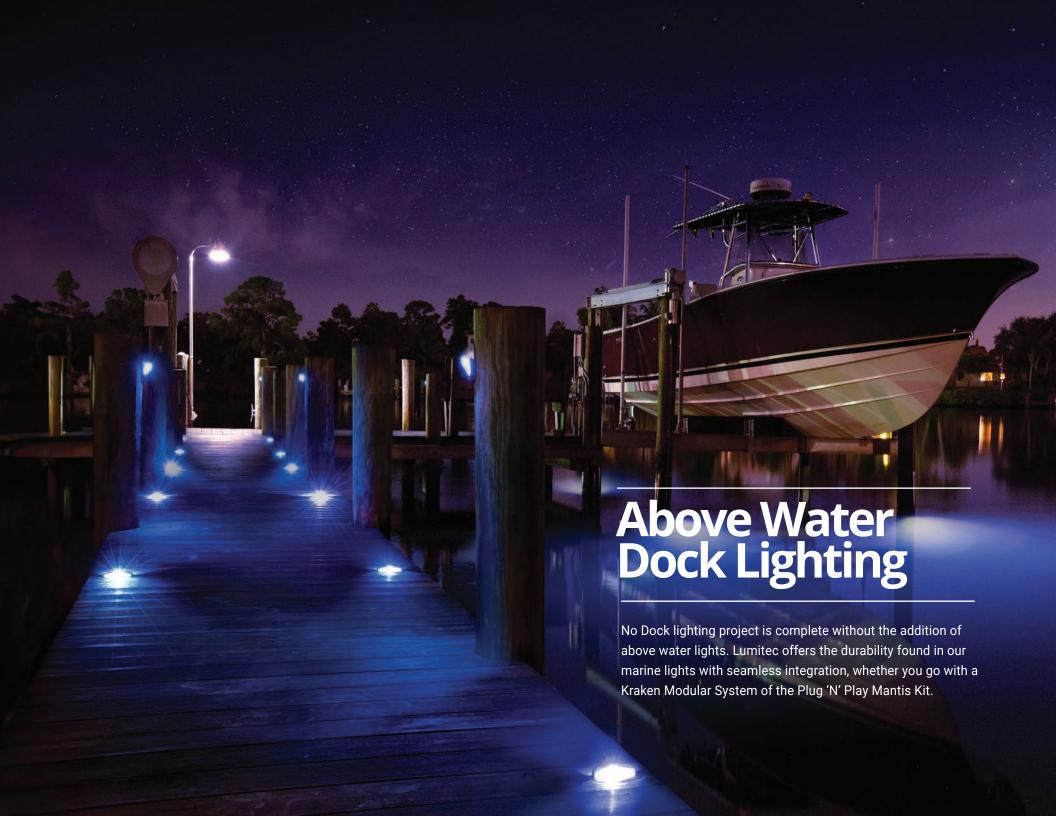
2-Wire

3 Year

| SKU | HOUSING | COLOR OUTPUT | CRI* | CCT* | VOLTAGE | 12VDC | 24VDC | LUMENS |
|--------|-----------------|---------------------|------|------|----------|-------|-------|--------|
| 101631 | Stainless Steel | Spectrum (cool wht) | 80+ | 5000 | 10-30vDC | 430mA | 230mA | 340 |
| 101632 | Bronze | Spectrum (cool wht) | 80+ | 5000 | 10-30vDC | 430mA | 230mA | 340 |
| 101670 | Stainless Steel | Spectrum (warm wht) | 80+ | 3000 | 10-30vDC | 430mA | 230mA | 255 |
| 101671 | Bronze | Spectrum (warm wht) | 80+ | 3000 | 10-30vDC | 430mA | 230mA | 255 |
| 101633 | Stainless Steel | White (warm wht) | 80+ | 3000 | 10-30vDC | 480mA | 260mA | 255 |
| 101634 | Bronze | White (warm wht) | 80+ | 3000 | 10-30vDC | 480mA | 260mA | 255 |

^{*} Lumens, CRI & CCT applies only to white light. W=Width, H=Height, D=Depth, Dia=Diameter

[†] Integrating sphere measured lumens within 1 minute of initial startup







Customer Support

Lumitec's phenomenal growth is due in large part to our ever-growing base of loyal OEMs, channel partners, and end-users. We take this loyalty very seriously and strive to ensure that each interaction with Lumitec is a rewarding and satisfying one.

Our website includes a comprehensive "Support Center." Here, you will find Frequently Asked Questions, installation guides, technical details, wiring information, product use videos, and other invaluable product information just a click away.

TEL. 561.272.9840 FAX. 561.272.9839

WEB. LUMITECLIGHTING.COM

1055 SW 15TH AVENUE, SUITE 7 DELRAY BEACH, FLORIDA 33444

Feature Icons **RGBW Spectrum Color** Timed Toggle Protocol (TTP) enabled (visit lumiteclighting.com/support/ttp for information) Internal Dimmer- TTP dimming with no external controllers Third Party Dimmer switch compatibility (PWM type dimmer required) Color Cycle mode Color Match guarantee between all lights Power Line Instruction (PLI) enabled Strobe or Flashing feature (visit lumiteclighting.com/pli for information) Ingress Protected (IP) product rating Ignition Protected Meets European Conformity Standards Dry Operation - light can operate out of water without damage 3-Year warranty Color Change mode

Lumitec Limited Warranty

Our products are warrantied to be free from defects in workmanship and materials for a period of three (3) years from the date of original purchase. Should your Lumitec product prove defective during the warranty period, promptly notify Lumitec and return product with freight prepaid. Lumitec will, at its option, repair or replace the product without charge for parts or labor or refund purchase price. Products repaired or replaced under this warranty shall be warrantied for the unexpired portion of the warranty applying to the original product(s). Lumitec is not responsible for product failure caused by abuse, neglect, improper installation, or failure in applications other than those for which it was designed, intended, and marketed. No warranty or affirmation of fact, express or implied, other than as set forth in the limited warranty statement above is made or authorized by Lumitec. Any liability for consequential and incidental damages is expressly disclaimed. Lumitec liability in all events is limited to, and shall not exceed, the purchase price paid.





960024-A

Tel. 561.272.9840
Fax. 561.272.9839
Web. lumiteclighting.com

1055 SW 15th Avenue, Suite 7 Delray Beach, Florida 33444